



# MF Series Modular Flake Ice Maker – up to 265kg

MF 47 AS OX Superflake ice



Superflake ice



Note: Ice production rate is measured with the water temperature at 10°C and an ambient temperature of 21°C.

- Up to 265kg daily production rate
- Head only ice maker: requires a separate storage bin to store the ice produced
- Agion Technology resists the growth of microbes and the development of unpleasant odours
- XSafe Natural Sanitation System
- Air cooled version
- Hydrocarbons R290 refrigerant gas
- Hermetic compressor
- Stainless steel auger and freezing cylinder (evaporator)
- Simple, reliable electromechanic controls
- Double protection electronic rotation sensor & drive coupling
- Low-water sensor protection
- Stainless steel finish, top cover in PS plastic with removable panels for ease of maintenance
- Includes removable air filter, water and drain hose

Recommended Storage Bins

- NB 193 with CBT 22 EFCD cover 129kg storage capacity
- NB 393 with CBT 30 EFSD cover 178kg storage capacity
- NB 530 with CBT 30 EFSD cover 243kg storage capacity
- NB 948 with CBT 48 FMCD cover 406kg storage capacity





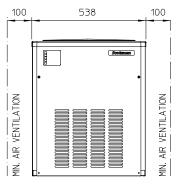


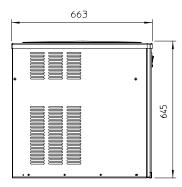


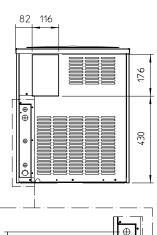


# MF Series Modular Flake Ice Maker – up to 265kg

### MF 47 AS OX







 $\oplus$ 

 $\oplus$ 

 $\oplus$ 

40



### moffat.com.au

#### Australia Moffat Pty Limited

### Victoria/Tasmania

740 Springvale Road Mulgrave, Victoria 3170 Telephone 03-9518 3888 Facsimile 03-9518 3833 vsales@moffat.com.au

#### New South Wales

Telephone 02-8833 4111 nswsales@moffat.com.au

#### South Australia

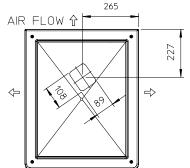
Telephone 03-9518 3888 vsales@moffat.com.au

#### Queensland

Telephone 07-3630 8600 qldsales@moffat.com.au

#### Western Australia

Telephone 08-9413 2400 wasales@moffat.com.au



#### UNIT OF MEASUREMENT: $\mathbf{mm}$

- 1. 7/8" WATER OUTLET
- 2. 3/4" GAS WATER INLET
- 3. 3/4" GAS WATER OUTLET WATER COOLED UNIT ONLY
- 4. 3/4" GAS WATER INLET WATER COOLED UNIT ONLY
- 5. CORD SET

# Refrigerant type

R290

#### Installation distance from wall Rear 100mm

Sides 150mm

Operating requirement air temperature 10-43°C

#### Water connection requirements

Inlet connection: R ¾"
Cold water: 5-38°C
Pressure: 100-500kPa
Water outlet connection: ؾ"

# subject to change without notice. This spec sheet is meant for

201

This spec sheet is meant for commercial purpose only. For technical documentation please refer to our service manuals.

Models and specifications are



Important Notice:

© Copyright Moffat Ltd AU.SM.2201

## Ice production per 24 hours

Ambient temperature / Water temperature

10°C / 10°C	21°C / 10°C	32°C / 21°C
300	265	200

#### Dimensions

Width: 538mm
Depth: 663mm
Height: 645mm
Nett weight: 78kg
Packed weight: 87kg

#### Water consumption

Air cooled version: 8.3 litres per hour

### Electrical rating

Air cooled version: 230-240V, 1P+N+E, 50Hz, 1000W,

15A cordset supplied

No. Circuit wire: 3 Compressor: 830W Energy consumption: 22.7kW/24hr

