

## Technical data sheet for **GAS GRIDDLE 1200mm**

GP8120G-B, GP8120G-CB, GP8120G-LS, GP8120G-RB



## Overall Construction

- Griddle
- 20mm thick machined top plates standard
- Optional ribbed plate sections
- Optional mirror finish hard chrome plates
- 2.5mm thick 304 stainless steel splash guards sides and rear
- 2.0mm thick grease channel
- Three 36MJ 3 bar even heat burners with three thermostatic controls
- Full pilot and flame failure protection with piezo ignition
- Welded hob surround with 1.5mm 304 stainless steel bull nose
- Splashback and side panels 1.2mm 304 stainless steel
- Front panels 0.9mm 304 stainless steel
- Stainless steel grease drawer
- Overlapping finish at front and rear of plate for easy clean

## BENCH MOUNT (SUPPLIED AS -B MODEL)

• Four 63mm dia. heavy-duty 1.2mm 304 stainless steel bench legs with adjustable feet.

## Adjustable height 80mm – 105mm

## CABINET BASE (SUPPLIED AS -CB MODEL)

- Fully modular for match suite finish
- Double skin 0.9mm 304 stainless steel interior and exterior
- Optional GN 1/1 4 position racking kit (1 or 2 cabinet bays)
- Up to eight 65mm GN 1/1 capacity
- 63mm dia. heavy-duty 1.2mm 304 stainless steel legs with adjustable feet

#### LEG STAND (SUPPLIED AS -LS MODEL)

- Fully modular for matched suite finish
- Framed top for connection to Griddle
- 63mm dia. heavy-duty 1.2mm 304 stainless steel legs with adjustable feet
- Fully modular framed stand shelf with 0.9mm 304 stainless steel finish
- Suitable for rear or through shelf gas connection to Griddle
- Quick assembly design (no tools required)

- Heavy-duty thermostatic gas griddle
- 20mm thick griddle plate
- Ribbed plate options
- Chromed mirror plate options
- Top weld sealed plates
- 108MJ thermostatic burner system
- Separate left, centre, and right heat zones
- 3 models of base unit
- 1 model of refrigerated base with two GN 2/1 drawers
- Stainless steel exterior
- Easy clean
- Easy service
- Fully modular
- Low back models (GPL) available

## REFRIGERATED BASE (SUPPLIED AS -RB MODEL)

- Self contained suite matched modular base
- Ventilated system with R134a refrigerant
- -2° to + 8°C temperature (Tropical Climate rated)
- Two GN 2/1 drawers
- 100mm deep pan capacity
- Heavy-duty European telescopic drawer guides
- Magnetic drawer gaskets (replaceable without tools)
- 50mm fully foamed CFC free insulation
- 304 stainless steel exterior and interior
- Anti-corrosion treated evaporator
- No condensate drain required
- 63mm dia. heavy-duty 1.2mm 304 stainless steel legs with adjustable feet
- Condensing unit removable through front of unit for service
- Easy clean interior

## Controls

## Griddle

- Separate left, centre, and right side heat zones
- Three 90-300°C thermostats
- Large easy use control knobs heat resistant reinforced
- Easy view control settings on knobs
- Flame failure pilot burners
- Piezo ignition to each pilot burner

## Refrigerated Base

- Digital control electronic thermostat
  Automatic defrost
- Automatic defrost
- Automatic evaporation of defrost water
  -2° to +8°C temperature range

## Cleaning and Servicing

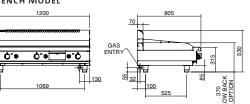
- All models with easy clean stainless steel external finish
- Plate is finished front and rear with overlap construction to remove cleaning traps
- Control service and gas conversion through front of unit
- Burner service requires plate removal
- Refrigerated Base condenser removable through front of unit

# Technical data sheet for **GAS GRIDDLE 1200mm**



Specifications GRIDDLE Burner Three 3 bar chromed steel burners Individual pilot, flame failure and piezo ignition Gas power 108MJ/hr, 30kW Plate Cooking surface 1192mm x 530mm, 6318cm2 Gas connection R 3/4 (BSP) male 130mm from RH side, 32mm from rear, and 655mm from floor All units supplied with Natural and LP gas regulator REFRIGERATED BASE **Type** Ventilated system Refrigerant R134a (160grams) Climate classification T – tropical Electrical connection 220-240Vac, 50Hz, 1.8A, 1P+N+E 3 pin 10A plug cordset fitted DIMENSIONS **Bench models** Width 1200mm Depth 805mm Height 315mm Incl. splashback 530mm Incl. low back 370mm All models (excluding Bench model) Width 1200mm Depth 805mm Height 915mm Incl. splashback 1130mm Incl. low back 970mm NETT WEIGHT Bench and Leg Stand models 196kg Cabinet Base and Refrigerated Base models 242kg PACKING DATA Bench models 0.72m3, 276kg Width 1245mm Depth 870mm Height 665mm All models (excluding Bench model) 1.36m3, 322kg Width 1245mm Depth 870mm Height 1255mm GAS TYPES Available in Natural gas and LP gas. Please specify when ordering Units supplied complete with gas type conversion kits Other gas types on request **OPTIONS AT EXTRA COST** Joining caps Castors Plinth mounting Ribbed plate options Chromed plate options

#### GP8120G-B Bench Model



GP8120G-CB Cabinet Base

П

GP8120G-LS

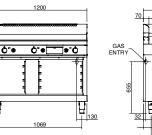
1200

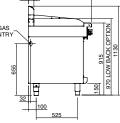
Ó"•[

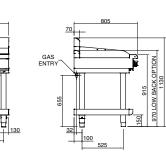
LEG STAND

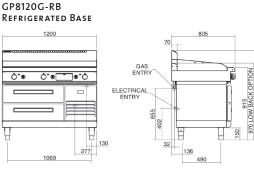
**Ó**\*●

IJ









### PLAN



P۱

## MOFFAT

#### moffat.com.au moffat.co.nz

Australia moffat.com.au

#### Moffat Pty Limited

Victoria/Tasmania 740 Springvale Road Mulgrave, Victoria 3170 Telephone +613-9518 3888 Facsimile +613-9518 3833 vsales@moffat.com.au

New South Wales Telephone +612-8833 4111 nswsales@moffat.com.au

South Australia Telephone +613-9518 3888 vsales@moffat.com.au

Queensland Telephone +617-3630 8600 qldsales@moffat.com.au

Western Australia Telephone +618-9413 2400 wasales@moffat.com.au

## New Zealand moffat.co.nz

## Moffat Limited

Rolleston 45 Illinois Drive Izone Business Hub Rolleston 7675 Telephone +64 3-983 6600 Facsimile +64 3-983 6660 sales@motfat.co.nz Auckland

Telephone +64 9-574 3150 sales@moffat.co.nz







130

Cert. No. 6898

In line with policy to continually develop and improve its products, Moffat Limited reserves the right to change specifications and design without notice.

© Copyright Moffat Ltd AN.W8.01.2020



