



## EC Series Self Contained Gourmet Ice Machines – with Progressive Water Discharge – up to 74kg ECM 127 AS OX Medium gourmet cube 20g, Ø30mm x 34mm



Medium gourmet cube 20g, 30mm dia x H 34mm



Note: Ice production rate is measured with the water temperature at 10°C and an ambient temperature of 21°C.

- Up to 74kg daily production rate
- 39kg storage bin capacity
- Air cooled version
- Produces individual transparent Gourmet crystal clear supercubes
- Hydrocarbons R290 refrigerant gas
- XSafe Natural Sanitation System
- PWD-Progressive water discharge: pumps excess residual water up to a distance up to 15 meters
- Agion Technology resists the growth of microbes and the development of unpleasant odours
- Simple, reliable electromechanic controls
- Horizontal ice evaporator spray-system technology
- Resistant stainless steel exterior
- Front access condenser air filter, removable and washable

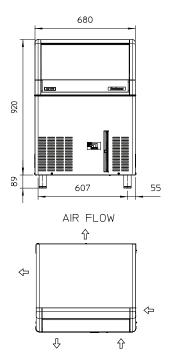


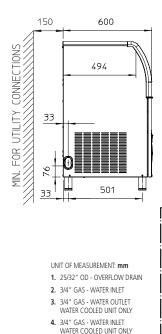
- Routine maintenance visible alarm light on front panel
- Ergonomically designed ice storage access with disappearing door and door closing movement dampening system
- Includes removable air filter, ice scoop, water and drain hose



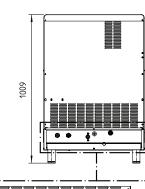


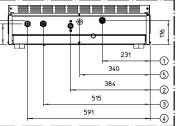
# EC Series Self Contained Gourmet Ice Machines with Progressive Water Discharge – up to 74kg **ECM 127 AS OX**





5. CORD SET





## 

## moffat.com.au

Australia Moffat Pty Limited Victoria/Tasmania 740 Springvale Road Mulgrave, Victoria 3170 Telephone 03-9518 3888 Facsimile 03-9518 3833

vsales@moffat.com.au New South Wales Telephone 02-8833 4111 nswsales@moffat.com.au

#### South Australia

Telephone 03-9518 3888 vsales@moffat.com.au

Queensland Telephone 07-3630 8600 qldsales@moffat.com.au

Western Australia

Telephone 08-9413 2400 wasales@moffat.com.au

### Ice production per 24 hours

Ambient temperature / Water temperature			
10°C / 10°C	21°C / 10°C	32°C / 21°C	
75	74	60	

D:	
Dimensions	

Differisions		
Width:	680mm	
Depth:	600mm	
Height:	1009mm (including legs)	
Nett weight:	67kg	
Packed weight:	77kg	

#### Water consumption

Air cooled version: 7.4 litres per hour

#### Electrical rating

Air cooled version: 230-240V, 1P+N+E, 50Hz, 670W, 10A cordset supplied No. Circuit wire:

3 Compressor: 1400W Energy consumption: 12.9kW/24hr

### Refrigerant type

R290

## Installation distance from wall

Ψ

66

Rear 150mm 150mm Sides Operating requirement air temperature 10-43°C

#### Water connection requirements

Inlet connection: R 3/4" 5-38°C Cold water: Pressure: 100-500kPa Water outlet connection: ؾ"

Important Notice:

Models and specifications are subject to change without notice. This spec sheet is meant for commercial purpose only. For technical documentation please refer to our service manuals.



© Copyright Moffat Ltd AU.SM.2201

an Ali Group Company

