ZANOLLI CITIZEN PW 6/MC EM

SINGLE DECK ELECTRIC OVEN WITH STONE BASE, 6 X 34CM CAPACITY 2CT3E14B



ZANOLLI CITIZEN PW SERIES ELECTRIC DECK OVENS

The Zanolli citizen PW electric deck ovens are engineered to withstand the highest demands from the pizziola without any compromise on consistent and desired cooking results. Its heavy gauge chassis along with its robust stainless steel construction ensures this oven will serve the test of time. The citizen is also completely modular so you can build up your oven according to your production needs with the possibility to stack up to 3 units. Based on your specialization, you can cook not only different kinds of pizza (round, on the shovel or in pan...) but also a wide range of gastronomy dishes made possible by the accurate and adjustable independent control of the top and bottom resistors. Utilising the maximum oven insulation along with its thick refractory stone floor(s), the citizen produces a stable and consistent cooking environment to produce perfect results and leading thermal efficiency.

MAIN CHARACTERISTICS

- · Athermic full length stainless steel handle
- Armoured stainless steel heating elements, optimized to compensate for heat loss due to door opening
- Independent lighting in each chamber
- Thick heat absorbent refractory ceramic oven floor
- Maximum insulation of the oven chambers for excellent consumption production ratio
- Made entirely of stainless steel
- Heavy duty spring mounted doors with large viewing window in double fireproof glass.
- Manual exhaust valve
- Accommodates 6 x 34cm Pizzas
- · Electromechanical controlpanel with digital display.
- Resistors at the top and bottom of each chamber, adjustable independently.
- · Completely Modular Stackable up to 3 units high

DIMENSIONS	
External dimensions WxDxH (mm)	1420 X 960 X 425
Internal dimensions (standard refractory) WxDxH (mm)	1080 X 700 X 155
Internal dimensions (All refractory option) WxDxH (mm)	1080 X 700 X 150

OPTIONS	
CITIZEN PW 6 / TP - Exhaust top with fitting for natural draft	OCT7M22
Exhaust Motor kit top with forced suction (capacity 600 m3/h)	ASSM2608
Full refractory lining for baking chamber (per deck)	ASSM1652
Kit of enhanced heating elements (8.8kw to 13.2 kw)	ASSM2158
CITIZEN PW 6 /BM 125 - Single stand - 1420 x 910 x 1250	OCT5A29
CITIZEN PW 6 /BM 95 -Double stand - 1420 x 910 x 950	OCT5A24
CITIZEN PW 6 /BM 71 - Triple stand - 1420 x 910 x 710	OCT5A25
CITIZEN PW 6 /CL 95- Prover - 1420 x 910 x 950	OCT5C16
300mm prover support frame for single deck installation	RIAL0041



*Picture shown with optional exhaust canopy and single stand.

SPECIFICATIONS	
Capacity (pizzas Ø34cm)	6
Voltage / Electrical Supply (three phase)	three -phase 400Vac 3N 50Hz, supplied with no plug, lead only
Current	13.9 amps at 400Vac 3-N 50Hz
Voltage / Electrical Supply (single phase)	single -phase 230Vac 1-N 50Hz, supplied with no plug, lead only
Current	38.3 amps at 230Vac 1-N 50Hz
Total power	8.8kw
Average Power	4.6kw
Chambers	1
Cooking Chamber light type	Halogen
Cooking Chamber light power	50 watts
Temp Control	Electronic thermostat
Max temp	400 °C
Power control	separate for oven roof and bedplate
Weight	155 kg
Ambient Temperature	0-40 °C
Maximum humidity	95% without condensation
Warranty	4 year parts 2 years Labour



Phone: 1800 183 818 Email: support@thegoodlady.com.au

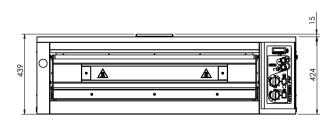
Website: www.thegoodlady.com.au

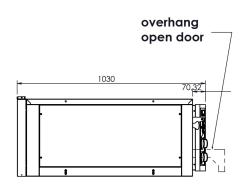
ZANOLLI CITIZEN PW 6/MC EM SINGLE DECK ELECTRIC OVEN WITH STONE BASE, 6 X 34CM CAPACITY 2CT3E14B



FRONT

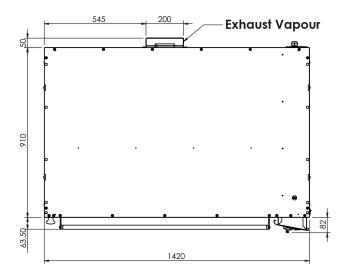
SIDE

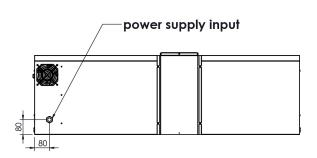




TOP

REAR





Phone: 1800 183 818 Email: support@thegoodlady.com.au

Website: www.thegoodlady.com.au

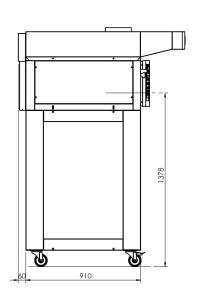
SINGLE DECK ELECTRIC OVEN WITH STONE BASE, 6 X 34CM CAPACITY LAYOUT WITH OPTIONAL SINGLE STAND AND EXHAUST CANOPY 2CT3E14B



FRONT

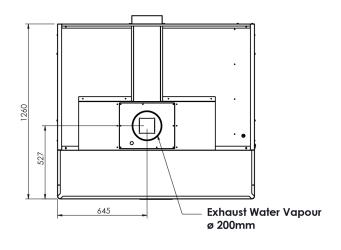
SIDE

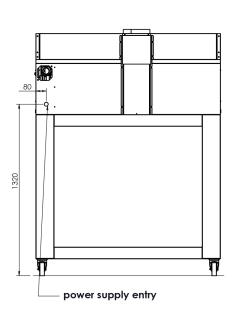




TOP

REAR







Phone: 1800 183 818 Email: support@thegoodlady.com.au Website: www.thegoodlady.com.au